



# HARBOR TOWN Series

## HARBOR TOWN





The petite size that never goes out of style. Pick your own design with classic wooden arms or modern stainless arms.

## Manual R

#### Exclusive La-Z-Boy Mechanism




Allows the seat and back to move together for natural reclining movement.



Superior frame design is quality engineered for lasting durability.



Personalizes the effort needed to ease into a reclining position based on body type.



## Features





#### Total Body & Lumbar Support

Complete support to the entire body in all positions, even when reclining.



Provides a choice of comfortable positions that lock in place for added safety and support.

## Manual Recliner



#### 10T-532 ROCKING RECLINER

Rocking recliners are perfect for those looking to rock and recline, and with total body and lumbar support at all times.





Incredibly adaptable to suit your needs with adjustable headrest on the recliners. To activate, gently push forward into any of the three locking positions.



**DIMENSION:** 29.5" W x 39.5" D x 40.5" H | Full Extension 64.5"

## 1-seat

WALL

#### WALL RECLINER

Our wall saver recliners let you kick back, even when placed close to a wall, making them perfect for small spaces.

16T-532

| FEATURES & BENEFITS                    | 10T   | RHT      | 16T  |
|--|-------|----------|------|
| INDEPENDENT BACK<br>& LEGREST POSITION | ~     | ~        | ~    |
| SECURE 3-POSITION<br>LOCKING FOOTREST  | ~     | ~        | ~    |
| ADJUSTABLE<br>THE BACK TENSION         | ~     | ~        | ~    |
| 18 LOCKING<br>RECLINING POSITION       | ~     | ~        | ~    |
|  | ~     | ~        | _    |
| ADJUSTABLE HEADREST                    | _     | <b>V</b> | _    |
| WALL PROXIMITY                         | 11 in | 11 in    | 6 in |

DIMENSION: 29" W x 35" D x 40.5" H | Full Extension 63"

## **Power Recliner**



4-Button Power Switch with built-in USB port.



Superior frame design is quality engineered for lasting durability.



Legrest will not close when encountering an object in its path.



## Features





Back and legrest adjust independently to suit your reclining preference.

#### Total Body & Lumbar Support

Complete support to the entire body in all positions, even when reclining.

#### Battery Backup



9V battery backup during a power outage.

### Power ReclineXR/XRw

#### 1PT-532 POWER ROCKING RECLINER (XR)

Innovative rocking recliners offer an independently powered back and legrest for limitless positions.



WALL

16P-532 POWER WALL RECLINER (XRw)

Enjoy reclining comfort with space-saving convenience that lets you fully recline just inches from a wall.

## 1-seat

| FEATURES & BENEFITS                    | 1PT   | 16P  |
|--|-------|------|
| BATTERY BACKUP                         | ~     | ~    |
| LEGREST SAFETY                         | ~     | ~    |
| INDEPENDENT BACK &<br>LEGREST POSITION | ~     | •    |
| ROCKING MOTION                         | ~     | _    |
| POWER-TILT HEADREST                    |       | _    |
| POWER LUMBAR SUPPORT                   |       | _    |
| WALL PROXIMITY                         | 11 in | 6 in |

DIMENSION: 29" W x 35" D x 40.5" H | Full Extension 63"

## Power Lift

#### TBR-532 BRONZE POWER LIFT RECLINER

'RECLINE-SIT-STAND' Put the power to sit, stand, and recline smoothly and easily with only two buttons. Small-scale lift recliner for those with smaller builds and living spaces. Operate with single motor for sequenced movement.



## Recliners

| FEATURES & BENEFITS                    | POWERLIFT<br>BRONZE   |
|--|---|
| BATTERY BACK-UP                        | <ul> <li>Image: A start of the start of</li></ul> |
| LEGREST SAFETY                         | ✓   |
| ZERO GRAVITY POSITION                  |   |
| INDEPENDENT BACK<br>& LEGREST POSITION |   |
| ENCLOSED LIFT BASE                     | -   |
| POWER-TILT HEADREST                    |   |
| POWER LUMBAR SUPPORT                   |   |
| POCKET STORAGE                         |   |
|  | 136 kg.   |
| WALL PROXIMITY*                        | 6 in  |

DIMENSION: 27" W x 35" D x 40" H | Full Extension 57"

## Sofas

#### T33-532\* WALL RECLINING SOFA

La-Z-boy reclining sofas raise the bar on comfort by letting you raise your feet. Lean back in one of our reclining sofas and you'll never relax the same way again.





Independently adjust the left and right backs and legrests



DIMENSION: 80" W x 35" D x 40.5" H | Full Extension 66.5"



#### T32-532\* WALL RECLINING LOVESEAT

Enjoy double the comfort with our dual reclining loveseats. It can be place mere inches from a wall.





Stainless arm & Arc handle [Option]

DIMENSION : 57.5" W x 35" D x 40.5" H | Full Extension 66.5"

# Options &



Changes location of standard right-side handle to left-side sitting.

#### Arc Handle



With our sleek and ergonomic brushed nickel arc handle design, reclining is more stylish than ever.



Enjoy the best of both worlds. Full-reclining comfort and 360° swivel motion.



Add stainless arms to select style.

#### **MANUAL RECLINER**



# Upgrades



#### **POWER RECLINER**



Changes location of standard 4-button mounted controller from righ-side to left-side sitting.



Adds a rechargeable battery pack to your recliner so you can place your furniture anywhere.



Replaces 4-button mounted controller with a hand wand controller.



Our superior recliners and sofas come in various styles to complement any room.