



# RIALTO Eries





Only La-Z-Boy recliners can offer the genuine comfort and quality that you deserve. Each is exclusively engineered with our patented reclining mechanisms and crafted using only the finest materials.



#### Exclusive La-Z-Boy Mechanism



Allows the seat and back to move together for natural reclining movement.

#### Strongest Frame Construction

Superior frame design is quality engineered for lasting durability.



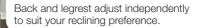
Personalizes the effort needed to ease into a reclining position based on body type.



### Features



#### Independent Back & Legrest Position



#### Total Body & Lumbar Support

Complete support to the entire body in all positions, even when reclining.




Provides a choice of comfortable positions that lock in place for added safety and support.

# Manual Recliner



Rocking recliners are perfect for those looking to rock and recline, and with total body and lumbar support at all times.





Recline & Rock \_\_\_\_\_ at the same time

#### 16T-505 WALL RECLINER

Our wall saver recliners let you kick back, even when placed close to a wall, making them perfect for small spaces.



### 1-seat

	1	1	a la
62	y		
T	-		
	-		
	3		
and the second			
-			
, 11			
	1		0_
		-	
			<u>کر</u>
	-	41	
		10	De
	-		
		-	
1			1990
and Para		AND NO.	

FEATURES & BENEFITS	10T	16T
INDEPENDENT BACK & LEGREST POSITION	~	~
SECURE 3-POSITION LOCKING FOOTREST	~	~
ADJUSTABLE THE BACK TENSION	~	~
18 LOCKING RECLINING POSITION	~	~
ROCKING MOTION	~	-
ADJUSTABLE HEADREST	—	_
WALL PROXIMITY	11 in	6 in

DIMENSION: 32" W x 38.5" D x 42" H | Full Extension 67.5"

# Power Recliner

#### Side Control Panel



#### Strongest Frame Construction

Superior frame design is quality engineered for lasting durability.



Legrest will not close when encountering an object in its path.



### Features





Back and legrest adjust independently to suit your reclining preference.

### Total Body & Lumbar Support

Complete support to the entire body in all positions, even when reclining.



9V battery backup during a power outage.

### Power ReclineXR+

#### 1HT-505 POWERPLUS ROCKING RECLINER (XR+)

Rock your way into relaxation, or recline at the touch of a button. PLUS-Up your PowerSeries reclining experience with added benefits, Power-Tilt Headrest and Power Lumbar.



DIMENSION: 31.25" W x 41.5" D x 42" H | Full Extension 66.5"

Contains all adjustments with easy toggles. It comes with a home button, two memory

positions, and a USB port.

## Plus-up Features



Upgrade select power recliners with our wireless remote for the ultimate adjustable comfort.



HOME BUTTON

Returns you to the upright seated position.

**TWO MEMORY POSITIONS** Save your favorite reclining positions.

Power

Power

hack

headwo.et.

**DO NOT DISTURB** Temporarily disables the remote while you are relaxing.

0

### Power ReclineXR/XRw

#### 1PT-505 POWER ROCKING RECLINER (XR)

Innovative rocking recliners offer an independently powered back and legrest for limitless positions.





DIMENSION: 32" W x 38.5" D x 42" H | Full Extension 67.5"

## 1-seat

FEATURES & BENEFITS	1HT	1PT	16P
BATTERY BACKUP	~	~	~
LEGREST SAFETY	~	~	~
INDEPENDENT BACK & LEGREST POSITION	~	~	~
ROCKING MOTION	~	~	_
POWER-TILT HEADREST	~	—	_
POWER LUMBAR SUPPORT	~	_	_
WALL PROXIMITY	11 in	11 in	6 in

# Power Lift





### Features



# Power Lift

### TPH-505 DIAMOND POWER LIFT RECLINER (XR+)

The high-end of Power Lift recliners, can adjust the comfort up to 5 positions [headrest / backrest / lower back / footrest / lift] to give the elderly and patients a better quality of life.

DIMENSION: 33.5" W x 41" D x 43" H | Full Extension 68.5"



#### TPL-505 PLATINUM POWER LIFT RECLINER (XR)

The ultimate lift chair, with the touch of a button or toggle, your Lift-Recliner will smoothly and effortlessly lower you to a comfortable seated position or raise you to a standing position.

DIMENSION: 33.5" W x 41" D x 46" H | Full Extension 68.5"

## Recliners

FEATURES & BENEFITS	POWERLIFT Diamond	POWERLIFT PLATINUM
BATTERY BACK-UP	<b>v</b>	<ul> <li></li> </ul>
LEGREST SAFETY	<ul> <li></li> </ul>	<ul> <li>Image: A start of the start of</li></ul>
ZERO GRAVITY POSITION	<ul> <li></li> </ul>	<b>v</b>
INDEPENDENT BACK & LEGREST POSITION	<ul> <li></li> </ul>	<ul> <li>Image: A start of the start of</li></ul>
ENCLOSED LIFT BASE	<ul> <li>Image: A start of the start of</li></ul>	<ul> <li>Image: A start of the start of</li></ul>
POWER-TILT HEADREST	<ul> <li>Image: A start of the start of</li></ul>	-
POWER LUMBAR SUPPORT	<ul> <li>Image: A start of the start of</li></ul>	-
POCKET STORAGE		
	159 kg.	159 kg.
WALL PROXIMITY*	11 in	11 in

# Home Theater

#### 04T/4PT -505 HOME THEATER ROCKING RECLINER

Full-featured rocking and reclining home theater loveseat. Come with wooden top console with hidden storage, cup holders and front-facing drawer.



Recline & Rock at the same time



#### T39/P39 -505 HOME THEATER WALL RECLINER

Space saving home theater loveseat. perfect for small spaces. Center console provides hidden storage and two cup holders. Available in manual [T39] or WALL power [P39] system.



Fully recline inches from a wall

DIMENSION: 71" W x 38.5" D x 42" H | Full Extension 67.5"

### Loveseats

#### T32/P32 -505 WALL RECLINING LOVESEAT

Enjoy twice the comfort with our dual reclining loveseats. It can be placed mere inches from a wall. Available in manual [T32] or power [P32] system.

DIMENSION: 55" W x 38.5" D x 42" H | Full Extension 67.5"





63T-505\* NON-RECLINING LOVESEAT

From reclining to non-reclining 2 Seater that offer both stylish and comfortable addition to any home.

**DIMENSION :** 52" W x 38.5" D x 42.5" H

\*Gallery Exclusive



### T33/P33 - 505 WALL RECLINING SOFA

La-Z-Boy reclining sofas raise the bar of comfort by letting you raise your feet. Lean back in one of our reclining sofas and you'll never relax the same way again. Available in manual [T33] or power [P33] system.



#### DIMENSION : 79" W x 38.5" D x 42" H | Full Extension 67.5"

### T35/P35 -505WALL RECLINING SOFAWITH DROP-DOWN TABLE

Suitable for people who like to do many activities while they're on sofa. With a folding table feature in the middle seat, you can place things at your convenience. Available in manual [T35] or power [P35] system.





Drop-down table [T35/P35]

### 61T-505\* NON-RECLINING SOFA

Another comfort option for non-reclining sofas in Rialto design.

DIMENSION: 72" W x 38.5" D x 42.5" H



\*Gallery Exclusive

# Options &

### **MANUAL RECLINER**



Changes location of standard right-side handle to left-side sitting.

#### Arc Handle




With our sleek and ergonomic brushed nickel arc handle design, reclining is more stylish than ever.



Enjoy the best of both worlds. Full-reclining comfort and 360° swivel motion.



# Upgrades



**POWER RECLINER** 

Adds a rechargeable battery pack to your recliner so you can place your furniture anywhere.

Left Hand Control Panel



Our superior recliners and sofas come in various styles to complement any room.