
L A B O Y

Live life Comfortably:



577 CLARKSTON Series





With a combination of square edges of the back pillow and armrests, to the tapered design on the sides, the Clarkston is certainly one not to miss if you're looking for comfort and style in your home.





Allows the seat and back to move together for natural reclining movement.



Superior frame design is quality engineered for lasting durability.



Personalizes the effort needed to ease into a reclining position based on body type.



Features





Back and legrest adjust independently to suit your reclining preference.



Complete support to the entire body in all positions, even when reclining.



Provides a choice of comfortable positions that lock in place for added safety and support.

Manual Recliner

10T-577 ROCKING RECLINER

Rocking recliners are perfect for those looking to rock and recline, and with total body and lumbar support at all times.



Recline & Rock at the same time



16T-577

WALL RECLINER

Our wall saver recliners let you kick back, even when placed close to a wall, making them perfect for small spaces.



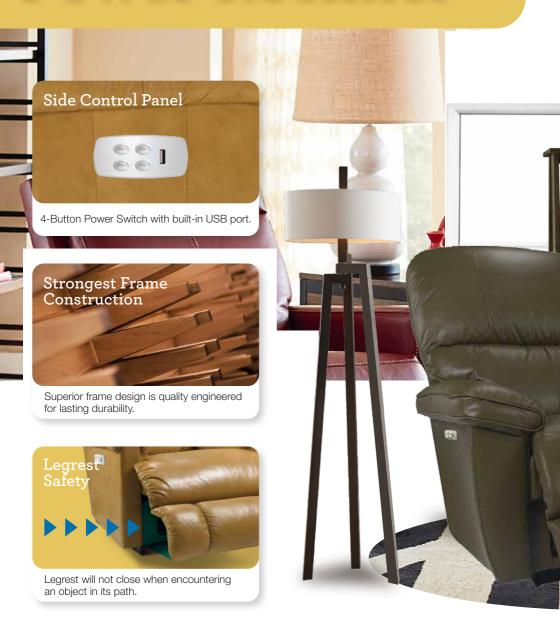
1-seat



FEATURES & BENEFITS	10T	16T
INDEPENDENT BACK & LEGREST POSITION	V	/
SECURE 3-POSITION LOCKING FOOTREST	~	V
ADJUSTABLE THE BACK TENSION	~	•
18 LOCKING RECLINING POSITION	~	· •
ROCKING MOTION	~	
ADJUSTABLE HEADREST	_	_
WALL PROXIMITY	11 in	6 in

DIMENSION: 38" W x 40" D x 44" H | Full Extension 68"

Power Recliner



Features





Back and legrest adjust independently to suit your reclining preference.



Complete support to the entire body in all positions, even when reclining.



9V battery backup during a power outage.

Power ReclineXR/XRw

1PT-577

POWER ROCKING RECLINER (XR)

Innovative rocking recliners offer an independently powered back and legrest for limitless positions.



16P-577

POWER WALL RECLINER (XRw)

Enjoy reclining comfort with space-saving convenience that lets you fully recline just inches from a wall.

DIMENSION: 38" W x 40" D x 44" H | Full Extension 68"

1-seat

FEATURES & BENEFITS	1PT	16P
BATTERY BACKUP	/	•
LEGREST SAFETY	~	•
INDEPENDENT BACK & LEGREST POSITION	/	•
ROCKING MOTION	/	_
POWER-TILT HEADREST	_	
POWER LUMBAR SUPPORT		_
WALL PROXIMITY	11 in	6 in

Sofas

T33/P33 -577 WALL RECLINING SOFA

La-Z-Boy reclining sofas raise the bar of comfort by letting you raise your feet. Lean back in one of our reclining sofas and you'll never relax the same way again. Available in manual [T33] or power [P33] system.





Drop-down table [T35/P351

T35/P35 -577 WALL RECLINING SOFA

WITH DROP-DOWN TABLE

Suitable for people who like to do many activities while they're on sofa. With a folding table feature in the middle seat, you can place things at your convenience. Available in manual [T35] or power [P35] system.

DIMENSION: 90" W x 40" D x 44" H | Full Extension 67"

Loveseats


T32/P32 -577 WALL RECLINING LOVESEAT

Enjoy double the comfort with our dual reclining loveseats. It can be place mere inches from a wall. Available in either a manual [T32] or power [P32] system.



DIMENSION: 66" W x 40" D x 44" H | Full Extension 67"





61T/63T -577* NON-RECLINING SOFA/LOVESEAT

Another comfort option if you want Clarkston design and pattern with two (63T) or three (61T) non-reclining seats.

DIMENSION: 61T: 79" W x 41" D x 43" H

63T · 59" W x 41" D x 43" H



Options &

MANUAL RECLINER



Changes location of standard right-side handle to left-side sitting.



With our sleek and ergonomic brushed nickel arc handle design, reclining is more stylish than ever.



Enjoy the best of both worlds. Full-reclining comfort and 360° swivel motion.



Upgrades



POWER RECLINER



Our superior recliners and sofas come in various styles to complement any room.